Question

Who made you?



Ages 4-K In the Beginning

Answer

God made me amazing!

What To Do First

Review

- 1. Introduce yourself.
- 2. Say the Question, Answer, and Verse together.

Read

- 1. Lay Story Cards in order.
- 2. **Point** to the first card.
- 3. **Read** the caption.
- 4. Ask the Review Question.
- 5. Do the Action together.
- 6. **Repeat** steps 2-5 for Story Cards 2-5.

Remember What Do You See?

- 1. Hold up Story Card 1.
- 2. **Ask,** "What do you see in this picture?" *Group answers.*
- 3. **Repeat** steps 1-2 for Story Cards 2-5.

Review Questions & Actions				
Story Card 1	Question Who made everything? <i>God</i>	Action Hold your arms out to your sides as big and wide as you can.		
Story Card 2	Question What did God make to live in the water? <i>See Story</i> <i>Card 2.</i>	Action Pretend to be an animal swimming in the ocean.		
Story Card 3	Question Did God make every plant and animal? <i>Yes</i>	Action Pretend to be a plant or animal.		
Story Card 4	Question What's the last creation God made? <i>People; man</i> <i>and woman</i>	Action High five your amazing friends.		
Story Card 5	Question Are the things God made good or bad? <i>Good</i>	Action Pretend to sleep.		

Bible Verse

Psalm 139:14 NIRV How you made me is amazing and wonderful. ...

How To Wrap Up


Talk

God made all the animals. What's your favorite animal that lives on land?

Pray

Ask kids what they want to talk to God about, and pray with them.

- If you need to help with check out, combine your Small Groups.
- 2. **Give** each kid an Adventure Book, six stickers, and some crayons.
- 3. **Help** kids do activities inside the book.
- 4. **Keep** kids busy coloring and talking during check out.
- 5. **Send** stickers home with kids who leave early.
- 6. When a kid leaves, **tell** the parents something positive about their kid.



Question

Who made you?



Ages 4-K In the Beginning

Answer

God made me amazing!

What To Do First

Review

- 1. Introduce yourself.
- 2. Say the Question, Answer, and Verse together.

Read

- 1. Lay Story Cards in order.
- 2. **Point** to the first card.
- 3. **Read** the caption.
- 4. Ask the Review Question.
- 5. Do the Action together.
- 6. **Repeat** steps 2-5 for Story Cards 2-5.

Remember Mix It Up

- 1. Shuffle Story Cards.
- 2. **Place** Story Cards in the wrong order.
- 3. **Say,** "This story's mixed up! Let's put it in order."
- 4. Group **helps** put Story Cards in order.

Review Questions & Actions				
Question What do you see in this picture that God made? <i>See Story Card 1.</i>	Action Hold your arms out to your sides as big and wide as you can.			
Question Who made the water? <i>God</i>	Action Pretend to be an animal swimming in the ocean.			
Question What did God make to live on the land? See Story Card 3.	Action Pretend to be a plant or animal.			
Question Who are people made to be like? <i>God</i>	Action High five your amazing friends.			
Question When did God rest? On the seventh day; after He made everything	Action Pretend to sleep.			
	Question What do you see in this picture that God made? See Story Card 1. Question Who made the water? God Question What did God make to live on the land? See Story Card 3. Question Who are people made to be like? God When did God rest? On the seventh day; after He made			

Bible Verse

Psalm 139:14 NIRV How you made me is amazing and wonderful. ...

How To Wrap Up


Talk

God made all the animals in the water. What's your favorite water animal?

Pray

Ask kids what they want to talk to God about, and pray with them.

- If you need to help with check out, combine your Small Groups.
- 2. **Give** each kid an Adventure Book, six stickers, and some crayons.
- 3. **Help** kids do activities inside the book.
- 4. **Keep** kids busy coloring and talking during check out.
- 5. **Send** stickers home with kids who leave early.
- 6. When a kid leaves, **tell** the parents something positive about their kid.



Question

Who made you?



wide

Ages 4-K In the Beginning

Answer

God made me amazina!

What To Do First Review 1. Introduce yourself. 2. Say the Question, Answer. and Verse together. Read 1. Lav Story Cards in order. 2. **Point** to the first card. 3. **Read** the caption. 4. Ask the Review Question. 5. **Do** the **Action** together. 6. Repeat steps 2-5 for Story Cards 2-5. Remember Now What? 1. Lay down Story Card 1.

- 2. **Read** the caption.
- 3. Ask, "Now what's going to happen in the next picture?" Group answers.
- 4. Repeat steps 1-3 for Story Cards 2-5.

Review Questions & Actions				
Story Card 1	Question When did God make the sun, the moon, and the stars? <i>In the beginning</i>	Action Hold your arms out to your sides as big and wide as you can.		
Story Card 2	Question Did God make everything that lives in the water? <i>Yes</i>	Action Pretend to be an animal swimming in the ocean.		
Story Card 3	Question Who made all the plants and animals? <i>God</i>	Action Pretend to be a plant or animal.		
Story Card 4	Question What's God's most amazing creation? <i>People</i>	Action High five your amazing friends.		
Story Card 5	Question What did God make that was good? <i>Everything</i>	Action Pretend to sleep.		

Bible Verse

Psalm 139:14 NIRV How you made me is amazing and wonderful. ...

How To Wrap Up


Talk

God made all the plants grow out of the ground! What's your favorite plant?

Pray

Ask kids what they want to talk to God about, and pray with them.

- 1. If you need to help with check out, **combine** your Small Groups.
- 2. **Give** each kid an Adventure Book, six stickers, and some crayons.
- 3. Help kids do activities inside the book.
- 4. **Keep** kids busy coloring and talking during check out.
- 5. Send stickers home with kids who leave early.
- 6. When a kid leaves, **tell** the parents something positive about their kid.



Question

Who made you?



Ages 4-K In the Beginning

Answer

God made me amazina!

5

Review

What To Do First

- 1. Introduce yourself.
- 2. Say the Question. Answer. and Verse together.

Read

- 1. Lay Story Cards in order.
- 2. **Point** to the first card.
- 3. **Read** the caption.
- 4. Ask the Review **Ouestion**.
- 5. **Do** the **Action** together.
- 6. Repeat steps 2-5 for Story Cards 2-5.

Remember What's Missing?

- 1. Lay out four Story Cards.
- 2. Ask, "Which picture is missing?" Group answers.
- 3. Lay Story Card in place.
- 4. Repeat steps 1-3, but leave out different card.

R	eview Questions	& Actions
Story Card 1	Question Are the sun, the moon, and the stars God's most amazing creations? <i>No</i>	Action Hold your arms out to your sides as big and wide as you can.
Story Card 2	Question Are the water and the water animals God's most amazing creations? <i>No</i>	Action Pretend to be an animal swimming in the ocean.
Story Card 3	Question Are the plants and animals God's most amazing creations? <i>No</i>	Action Pretend to be a plant or animal.
Story Card 4	Question Are people God's most amazing creations? <i>Yes</i>	Action High five your amazing friends.
Story Card	Question Who rested after He made everything? <i>God</i>	Action Pretend to sleep.

Bible Verse

Psalm 139:14 NIRV How you made me is amazing and wonderful. ...

How To Wrap Up

Talk

God made all the people. Who is your favorite person?

Pray

Ask kids what they want to talk to God about, and pray with them.

- 1. If you need to help with check out, **combine** your Small Groups.
- 2. Give each kid an Adventure Book, six stickers, and some crayons.
- 3. Help kids do activities inside the book.
- 4. **Keep** kids busy coloring and talking during check out.
- 5. Send stickers home with kids who leave early.
- 6. When a kid leaves, **tell** the parents something positive about their kid.

