

Ages 4-K
A Happy Sunday

Question

How can I be God's friend?

Answer

Jesus makes me God's friend because I believe He lives again!

Bible Verse

Romans 10:9 NLT ... believe in your heart that God raised Him from the dead, ...

What To Do First

Review

- 1. **Introduce** yourself.
- Say the Question, Answer, and Verse together.

Read

- 1. Lay Story Cards in order.
- 2. **Point** to the first card.
- 3. **Read** the caption.
- 4. Ask the Review Question.
- 5. **Do** the **Action** together.
- 6. **Repeat** steps 2-5 for Story Cards 2-5.

Remember What Do You See?

- 1. Hold up Story Card 1.
- 2. **Ask,** "What do you see in this picture?" *Group* answers.
- 3. **Repeat** steps 1-2 for Story Cards 2-5.

Review Questions & Actions

Story Question Action Why wasn't Jesus in the Pretend to have angel Card tomb? He was alive. wings. Action **Story** Question Pretend to look for Jesus. Who looked in the tomb? Card Peter and John Story **Ouestion** Action Who did Jesus go to see? Jesus' friends got scared! Card His friends Make a face like you're afraid! Story **Ouestion** Action What did Jesus say to His Touch your hands and Card feet. friends? See Story Card 4 4 **Action** Question Story What did Jesus eat? Fish Pretend to eat with Jesus. Card 5

How To Wrap Up


Talk

Jesus loves His friends. Who do you love?

Pray

Ask kids what they want to talk to God about, and pray with them.

- If you need to help with check out, combine your Small Groups.
- 2. **Give** each kid an Adventure Book, six stickers, and some crayons.
- 3. **Help** kids do activities inside the book.
- 4. **Keep** kids busy coloring and talking during check out.
- 5. **Send** stickers home with kids who leave early.
- 6. When a kid leaves, **tell** the parents something positive about their kid.





Ages 4-K A Happy Sunday

Question

How can I be God's friend?

Answer

Jesus makes me God's friend because I believe He lives again!

Bible Verse

Romans 10:9 NLT ... believe in your heart that God raised Him from the dead, ...

What To Do First

Review

- 1. **Introduce** yourself.
- Say the Question, Answer, and Verse together.

Read

- 1. Lay Story Cards in order.
- 2. **Point** to the first card.
- 3. **Read** the caption.
- 4. Ask the Review Question.
- 5. **Do** the **Action** together.
- 6. **Repeat** steps 2-5 for Story Cards 2-5.

Remember *Mix It Up*

- 1. **Shuffle** Story Cards.
- 2. **Place** Story Cards in the wrong order.
- 3. **Say,** "This story's mixed up! Let's put it in order."
- 4. Group **helps** put Story Cards in order.

Review Questions & Actions

Story Card

QuestionWho said Jesus was alive?

ho said Jesus was alive The angels

Action

Pretend to have angel wings.

Story Card

Question

Why did Peter and John look in the tomb? They were trying to find Jesus.

Action

Pretend to look for Jesus.

Story Card

Question

How did Jesus' friends feel when they first saw Him? *Afraid*

Action

Jesus' friends got scared! Make a face like you're afraid!

Story Card

4

Question

What did Jesus tell His friends to look at? His hands and feet

Action

Touch your hands and feet.

Story Card

5

Question

How did Jesus' friends feel when they knew He was really alive? *Happy*

Action

Pretend to eat with Jesus.

How To Wrap Up


Talk

Jesus helped His friends when they were afraid. When does Jesus help you?

Pray

Ask kids what they want to talk to God about, and pray with them.

- 1. If you need to help with check out, **combine** your Small Groups.
- 2. **Give** each kid an Adventure Book, six stickers, and some crayons.
- Help kids do activities inside the book.
- 4. **Keep** kids busy coloring and talking during check out.
- 5. **Send** stickers home with kids who leave early.
- 6. When a kid leaves, **tell** the parents something positive about their kid.





Ages 4-K
A Happy Sunday

Question

How can I be God's friend?

Answer

Jesus makes me God's friend because I believe He lives again!

Bible Verse

Romans 10:9 NLT ... believe in your heart that God raised Him from the dead, ...

What To Do First

Review

- 1. **Introduce** yourself.
- Say the Question, Answer, and Verse together.

Read

- 1. Lay Story Cards in order.
- 2. **Point** to the first card.
- 3. **Read** the caption.
- 4. Ask the Review Question.
- 5. **Do** the **Action** together.
- 6. **Repeat** steps 2-5 for Story Cards 2-5.

Remember Now What?

- 1. **Lay** down Story Card 1.
- 2. **Read** the caption.
- Ask, "Now what's going to happen in the next picture?" Group answers.

5

4. **Repeat** steps 1-3 for Story Cards 2-5.

Review Questions & Actions

Question Story Action The angels said someone Pretend to have angel Card was alive. Who was it? wings. Jesus Action **Story Ouestion** Pretend to look for Jesus. Did Peter and John find Card Jesus in the tomb? No **Ouestion Story** Action Was Jesus a ghost, or was Jesus' friends got scared! Card He alive? He was alive. Make a face like you're afraid! **Ouestion** Story Action Why did Jesus let His Touch your hands and Card feet. friends touch Him? To 4 show He was alive **Action** Question Story Finish what Jesus said: Pretend to eat with Jesus. Card Their sins can be forgiven

... if they turn to God.

How To Wrap Up


Talk

Jesus ate some fish! What do you like to eat?

Pray

Ask kids what they want to talk to God about, and pray with them.

- 1. If you need to help with check out, **combine** your Small Groups.
- 2. **Give** each kid an Adventure Book, six stickers, and some crayons.
- Help kids do activities inside the book.
- 4. **Keep** kids busy coloring and talking during check out.
- 5. **Send** stickers home with kids who leave early.
- 6. When a kid leaves, **tell** the parents something positive about their kid.





Ages 4-K **A Happy Sunday**

Question

How can I be God's friend?

Answer

Jesus makes me God's friend because I believe He lives again!

Bible Verse

Romans 10:9 NLT ... believe in your heart that God raised Him from the dead, ...

What To Do First

Review

- 1. **Introduce** yourself.
- 2. Say the Question. Answer, and Verse together.

Read

- 1. Lay Story Cards in order.
- 2. **Point** to the first card.
- 3. **Read** the caption.
- 4. Ask the Review **Ouestion.**
- 5. **Do** the **Action** together.
- 6. **Repeat** steps 2-5 for Story Cards 2-5.

Remember What's Missing?

- 1. Lay out four Story Cards.
- 2. Ask, "Which picture is missing?" Group answers.
- 3. Lay Story Card in place.
- 4. Repeat steps 1-3, but leave out different card.

Review Questions & Actions

Story Card

Question Was the stone still in front

Pretend to have angel of Jesus' tomb? No wings.

Story Card

Question Why couldn't Peter and John find Jesus in the

tomb? Jesus was alive

Pretend to look for Jesus.

Action

Action

Story Card

Ouestion Why don't Jesus' friends need to be afraid of Him?

He's not a ghost. He's alive!

Jesus' friends got scared! Make a face like you're afraid!

Action

Story Card

4

Ouestion Did Jesus' friends believe He was alive again?

Yes

Action Touch your hands and feet.

Story Card

5

Question Who should we talk to about Jesus? Everyone

Action Pretend to eat with Jesus.

How To Wrap Up

Talk

Jesus can forgive sins. What can Jesus forgive you for?

Pray

Ask kids what they want to talk to God about, and pray with them.

- 1. If you need to help with check out, combine your Small Groups.
- 2. **Give** each kid an Adventure Book, six stickers, and some crayons.
- 3. Help kids do activities inside the
- 4. **Keep** kids busy coloring and talking during check out.
- 5. **Send** stickers home with kids who leave early.
- 6. When a kid leaves, **tell** the parents something positive about their kid.

