

Ages 4-K
The First
Christmas Gift
Always With Us

Question

How do you know what God is like?

Answer

Hook at Jesus!

Bible Verse

Matthew 1:23 NLT "... they will call him Immanuel, which means 'God is with us."

What To Do First

Review

- 1. **Introduce** yourself.
- 2. Say the Question, Answer, and Verse together.

Read

- 1. Lay Story Cards in order.
- 2. **Point** to the first card.
- 3. **Read** the caption.
- 4. Ask the Review Question.
- 5. **Do** the **Action** together.
- 6. **Repeat** steps 2-5 for Story Cards 2-5.

Remember What Do You See?

- 1. Hold up Story Card 1.
- 2. **Ask,** "What do you see in this picture?" *Group* answers.
- 3. **Repeat** steps 1-2 for Story Cards 2-5.

Review Questions & Actions

Story Card

Question

Who was going to have a baby? *Mary*

Action

Pretend to be surprised like Mary.

Story Card

Question

Who else did an angel visit? *Joseph*

Action

Pretend to be asleep like Joseph.

Story Card

Question

What lives in a stable?

Animals

Action

Pretend to hold God's Son, Jesus, and say, "Happy Birthday, Jesus!"

Story Card

4

Question

What kind of animal does a shepherd take care of?

Sheep

Action

Pretend to be one of the angels flying in the sky.

Story Card 5

Question

Who hurried to find Jesus? *The shepherds*

Action

Pretend to run with the shepherd to go see baby Jesus!

How To Wrap Up

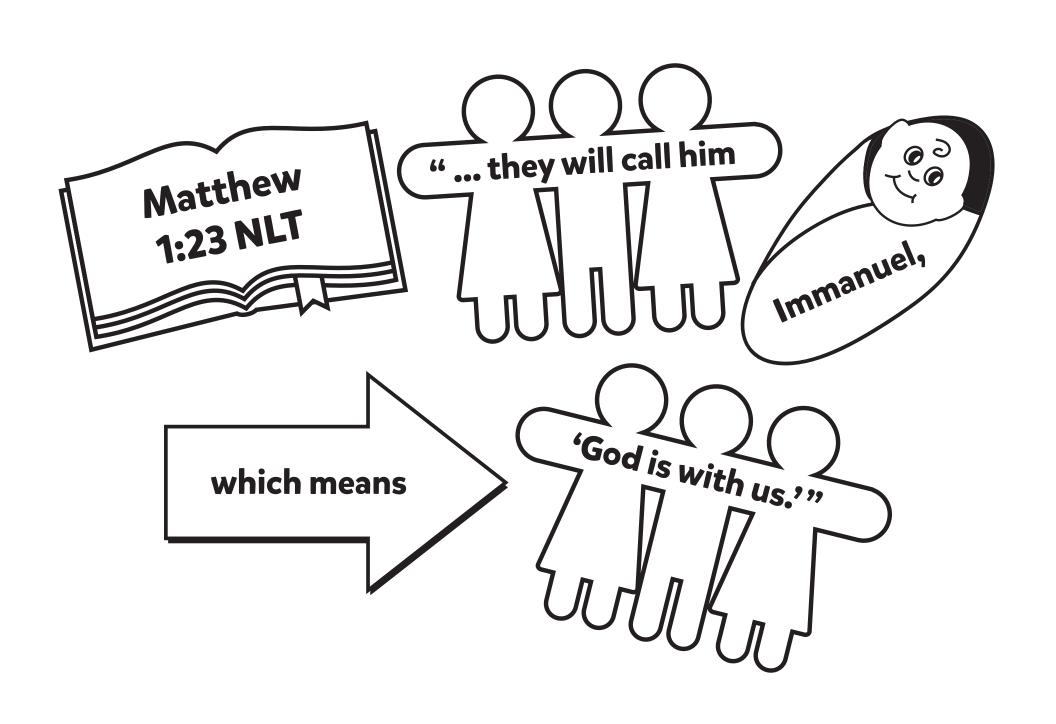
Talk

God's angel surprised Mary! What surprises do you like?

Pray

Ask kids what they want to talk to God about, and pray with them.

- If you need to help with check out, combine your Small Groups.
- 2. **Give** each kid an Adventure Book, six stickers, and some crayons.
- 3. **Help** kids do activities inside the book.
- 4. **Keep** kids busy coloring and talking during check out.
- 5. **Send** stickers home with kids who leave early.
- 6. When a kid leaves, **tell** the parents something positive about their kid.





Ages 4-K
The First
Christmas Gift
Always With Us

Question

How do you know what God is like?

Answer

I look at Jesus!

Bible Verse

Matthew 1:23 NLT "... they will call him Immanuel, which means 'God is with us."

What To Do First

Review

- 1. **Introduce** yourself.
- Say the Question, Answer, and Verse together.

Read

- 1. Lay Story Cards in order.
- 2. **Point** to the first card.
- 3. **Read** the caption.
- 4. Ask the Review Question.
- 5. **Do** the **Action** together.
- 6. **Repeat** steps 2-5 for Story Cards 2-5.

Remember *Mix It Up*

- 1. **Shuffle** Story Cards.
- 2. **Place** Story Cards in the wrong order.
- 3. **Say,** "This story's mixed up! Let's put it in order."
- 4. Group **helps** put Story Cards in order.

Review Questions & Actions

Story Card

Question

Who told Mary she would have a baby? The angel,

Gabriel

Action

Pretend to be surprised like Mary.

Story Card

2

Question

Who had a dream? Joseph

Action

Pretend to be asleep like Joseph.

Story Card

Question

Where did Mary and Joseph stay in the city of Bethlehem? *In a stable*

Action

Pretend to hold God's Son, Jesus, and say, "Happy Birthday, Jesus!"

Story Card

Question

Who was listening to God's angels? The shepherds

Action

Pretend to be one of the angels flying in the sky.

Story Card

5

Question

Where did the shepherds go? To Bethlehem to see God's Son, Jesus

Action

Pretend to run with the shepherd to go see baby Jesus!

How To Wrap Up


Talk

Jesus was born in a stable with the animals. What's your favorite animal?

Pray

Ask kids what they want to talk to God about, and pray with them.

- If you need to help with check out, combine your Small Groups.
- 2. **Give** each kid an Adventure Book, six stickers, and some crayons.
- 3. **Help** kids do activities inside the book.
- 4. **Keep** kids busy coloring and talking during check out.
- 5. **Send** stickers home with kids who leave early.
- 6. When a kid leaves, **tell** the parents something positive about their kid.





Ages 4-K
The First
Christmas Gift
Always With Us

Question

Answer

Bible Verse

How do you know what God is like?

I look at Jesus!

Matthew 1:23 NLT " ... they will call him Immanuel, which means 'God is with us."

What To Do First

Review

- 1. **Introduce** yourself.
- Say the Question, Answer, and Verse together.

Read

- 1. Lay Story Cards in order.
- 2. **Point** to the first card.
- 3. **Read** the caption.
- 4. Ask the Review Question.
- 5. **Do** the **Action** together.
- 6. **Repeat** steps 2-5 for Story Cards 2-5.

Remember Now What?

- 1. Lay down Story Card 1.
- 2. **Read** the caption.
- Ask, "Now what's going to happen in the next picture?" Group answers.
- 4. **Repeat** steps 1-3 for Story Cards 2-5.

Review Questions & Actions

Story Card

Question

Who do you think sent the angel to Mary? *God*

Action

Pretend to be surprised like Mary.

Story Card

Question

Who was talking in Joseph's dream? An angel

Action

Pretend to be asleep like Joseph.

Story Card

Question

Who was born in a stable? God's Son, Jesus

Action

Pretend to hold God's Son, Jesus, and say, "Happy Birthday, Jesus!"

Story Card

Question

What did the angels say to the shepherds? See Story

Card 4.

Action

Pretend to be one of the angels flying in the sky.

Story Card

5

Question

Where did the shepherds find Jesus? In a stable lying on a bed of hay

Action

Pretend to run with the shepherd to go see baby Jesus!

How To Wrap Up


Talk

God gave us Jesus.
What do you want to give to God?

Pray

Ask kids what they want to talk to God about, and pray with them.

- If you need to help with check out, combine your Small Groups.
- 2. **Give** each kid an Adventure Book, six stickers, and some crayons.
- 3. **Help** kids do activities inside the book.
- 4. **Keep** kids busy coloring and talking during check out.
- 5. **Send** stickers home with kids who leave early.
- 6. When a kid leaves, **tell** the parents something positive about their kid.





Ages 4-K
The First
Christmas Gift
Always With Us

Question

How do you know what God is like?

Answer

I look at Jesus!

Bible Verse

Matthew 1:23 NLT "... they will call him Immanuel, which means 'God is with us."

What To Do First

Review

- 1. **Introduce** yourself.
- Say the Question, Answer, and Verse together.

Read

- 1. Lay Story Cards in order.
- 2. **Point** to the first card.
- 3. **Read** the caption.
- 4. Ask the Review Ouestion.
- 5. **Do** the **Action** together.
- 6. **Repeat** steps 2-5 for Story Cards 2-5.

Remember What's Missing?

- 1. Lay out four Story Cards.
- 2. **Ask,** "Which picture is missing?" *Group answers.*
- 3. Lay Story Card in place.
- 4. **Repeat** steps 1-3, but **leave out** different card.

Review Questions & Actions

Story Card

Question

Who was Mary's baby going to be? God's Son,

Jesus

Action

Pretend to be surprised like Mary.

Story Card

ory Question

What did the angel say in Joseph's dream?

See Story Card 2.

Action

Pretend to be asleep like Joseph.

Story Card

Question

What city did Mary and Joseph go to? Bethlehem

Action

Pretend to hold God's Son, Jesus, and say, "Happy Birthday, Jesus!"

Story Card

Question

Who told the shepherds about Jesus? God's angels

Action

Pretend to be one of the angels flying in the sky.

Story Card

5

Question

What did the shepherds do after they saw Jesus? They told everyone about it.

Action

Pretend to run with the shepherd to go see baby Jesus!

How To Wrap Up

Talk

Christmas is Jesus' birthday. What do you like to do for Jesus' birthday?

Pray

Ask kids what they want to talk to God about, and pray with them.

- 1. If you need to help with check out, **combine** your Small Groups.
- 2. **Give** each kid an Adventure Book, six stickers, and some crayons.
- 3. **Help** kids do activities inside the book.
- 4. **Keep** kids busy coloring and talking during check out.
- 5. **Send** stickers home with kids who leave early.
- 6. When a kid leaves, **tell** the parents something positive about their kid.

